
Gyru-Star 6-150HDX

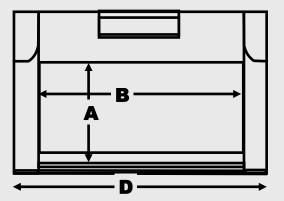




CarriersVFor 16 - 20 ton excavators1



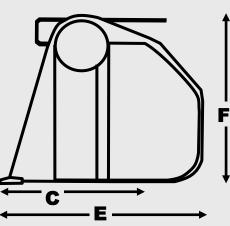
Capacity 1.20 m³ **Hydraulics** Flow 150 l/m Pressure 200 bar





Screening Area 1030 mm x 1500 mm Dimensions (mm)

A 1030B 1500C 900D 1870E 1340F 1300



True compact screeningLow maintenance bucketPoly stars which screen without crushingLarge screening area to maximise outputNon-stick Floor as standardFast efficient screening systems

Copyright © 2021 Wheatway Solutions Ltd - All rights reserved.